

WHAT'S NEW IN THE SINAPSE CLOUD

<u>Sinapse</u>

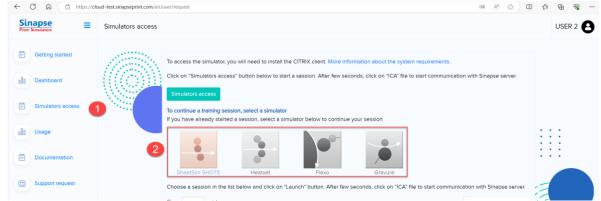
Features available with the CLOUD environment. Audience: Users

2 new features to save time in setting simulators and access to exercises. Before launching with the Citrix app, you will have the option to check and modify the simulator configuration (user profile) and select a session to start an exercise.

1 – Select a session before accessing the simulators

Before connecting to the simulator, you will now be able to see the list of sessions assigned by your trainer and select one of them to access it directly.

From the "Simulators Access" menu, choose a simulator available in your subscription.



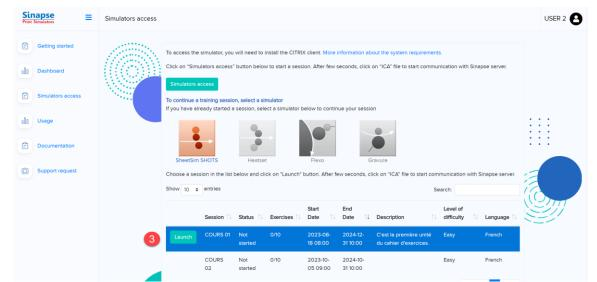
After selecting the simulator, you will see the list of available sessions:

Sinapse Print Simulators	Simulators access US	SER 2
Getting started	To access the simulator, you will need to install the CITRIX client. More information about the system requirements. Click on "Simulators access" button below to start a session. After few seconds, click on "ICA" file to start communication with Sinapse server.	
Dashboard Simulators access	Simulators access To continue a training session, select a simulator	
oll Usage	If you have already started a session, select a simulator below to continue your session	
E Documentation	SheetSim SHOTS Heatset Flexo Gravure	
Support request	Choose a set sion in the list below and click on "Launch" button. After few seconds, click on "ICA" file to start communication with Sinapse server.	
	Show 10 entries Search:	
	Session 11 Status 11 Exercises 11 Start Date 11 End Date 11 Description 11 difficulty 11 Language 11	<i>)</i>
	COURS 01 Not 0/10 2023-08-18 2024-12-31 C'est la première unité du Easy French started 08:00 10:00 cahier d'exercices.	
	COURS Not 0/10 2023-10-05 2024-10-31 Easy French 02 started 09:00 10:00	





Select a session and click the "**Launch**" button. The session with the Citrix server will be initiated. Select the generated ICA file as usual to launch the simulator.



You will automatically be taken to the list of exercises for the selected session. Choose an exercise from the list to continue your work.

			Sinapse Pri	nt Simulators: Cloud Launch	her				L	-
Sinapse Print Simulators	SHEETSIN	I SHOTS								
Management tools >				will work on C'est la premi ose another type of simul		r d'exercices				
Detailed statistics	Exercises	Status	End Date	Completion Date	Time Limit	Nb Tries	Run if success	Given Grade	Obtained Grade	
Certificates	exercice 01-a	Not Solved	2024-12-31 10:00				Yes			
2 Simulators	exercice 01-b	Not started	2024-12-31 10:00				Yes			
Sessions	exercice 01-c	Not started	2024-12-31 10:00				Yes			
Sessions	exercice 01-d	Not started	2024-12-31 10:00				Yes			
	exercice 01-e	Not started	2024-12-31 10:00				Yes			
	exercice 01-f	Not started	2024-12-31 10:00				Yes			
	exercice 01-g	Not started	2024-12-31 10:00				Yes			
	exercice 01-h	Not started	2024-12-31 10:00				Yes			
	exercice 01-i	Not started	2024-12-31 10:00				Yes			
	exercice 01-j	Not started	2024-12-31 10:00				Yes			
(#) 💶 II 💻 🎟 II										
		Simula	tors access							

Note: by clicking on the button **Simulators Access**, you still have the possibility to choose the simulator and a working session from the DLMS.





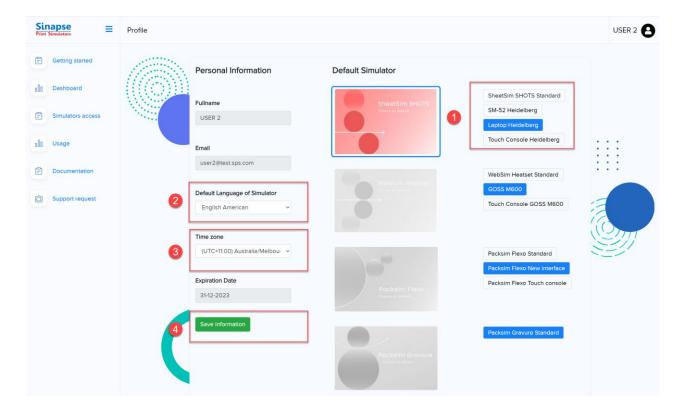
2 – Manage the user profile from the Cloud page

You now have the option to edit your user profile from the home page of the Cloud app.

Select the Profile option at the top right,

Sinapse Print Simulators	Simulators access	USER 2
Getting started		Profile
Getting started	To access the simulator, you will need to install the CITRIX client. More information about the system requirements.	Logout
00 Dashboard	Click on "Simulators access" button below to start a session. After few seconds, click on "ICA" file to start communication with Sinapse server.	
	Simulators access	
Simulators access	To continue a training session, select a simulator	
	If you have already started a session, select a simulator below to continue your session	
000 Usage		: : :
		111 I
Documentation		
	SheetSim SHOTS Heatset Flexo Gravure	

You will be taken to a page that is identical to the one that exists in the DLMS.







As a reminder, from the profile, you can:

1. Set the default configuration of the simulator, depending on the screen resolution of your equipment.

<u>Sinapse</u>

- 2. Define the default language of the simulator interface. If the selected language does not exist in the chosen simulator, English will be applied by default.
- 3. Check your time zone to adapt the date of your session reports to your geographical location.

Note: It is still possible to change these settings from the DLMS application.



We hope these new features will help you to manage your training in the cloud.

Kind regards Sinapse Print Simulators

